## Study guide

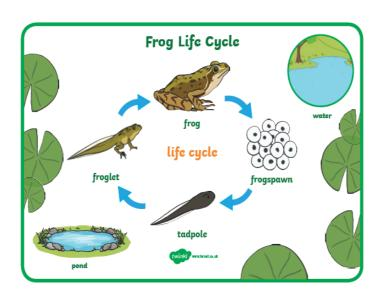
Note: according to the school's rule we don't send any revision worksheets therefore I'll be uploading the worksheets on Weebly so you can download them.

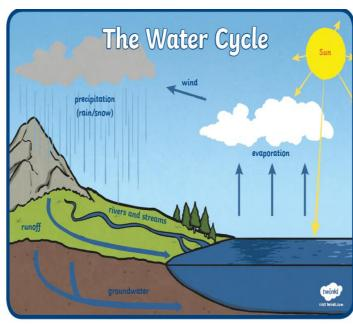
### English:

Please let your child write explanation texts at home to practise. They can write about: Frog lifecycle, the water cycle and the butterfly's lifecycle

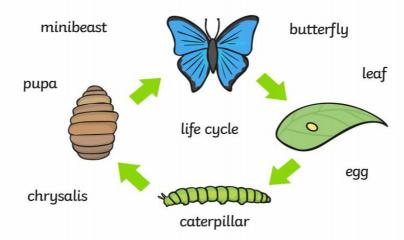
The writing must include: a title – labels – captions (a sentence for each picture) - time words (first, then, next, after that, etc.)

Please check these pictures that can help them in their writing!





# **Butterfly Life Cycle**



**Grammar and Punctuation:** connectives (and, but, because) – adjectives - compound words – time words - present tense

**Spelling words:** coin – choice – enjoy – these – would –into – near – head – bread – spread – two – see – could – shirt – herd – under –nurse – treasure – than – first – now – people - fair – stairs – bear - wear – share – know – back – much – mother – honey – around – another - undo – unhappy – untrue – dislike – disobey – disappear – because – does –even – centre– different

#### Maths:

Measuring mass in kilograms - Measuring mass in grams - comparing masses - Division - Telling time - Measuring time in minutes and seconds - days and months

### Science:

How can things change their shapes? - How can things change when heated or cooled? - How solids can change when mixed with water? - Day and night

**Social:** (The exam will be an **oral** exam)

At the seaside - Seaside cities - Seasides around the world